

WEST LONDON TW3

GREEN SQUARE

A collection of studio, 1, 2 and 3 bedroom apartments and 2 and 3 bedroom duplexes



INTRODUCING GREEN SQUARE

A COLLECTION OF STYLISH, MODERN HOMES
COMPRISING STUDIO, 1, 2 AND 3 BEDROOM
APARTMENTS, AND 2 AND 3 BEDROOM DUPLEXES,
ALL WITH THEIR OWN PRIVATE OUTDOOR SPACE.

Ideally located at Lampton Parkside, these homes combine a beautiful green setting next to 40 acres of parkland, with all the amenities, opportunities and connections of London living. It is a place where you can savour the city, delight in nature and live life with more vitality.



1

AN UPLIFTING PARKSIDE LOCATION

ENJOY LIVING IN A FLOURISHING COMMUNITY, WHERE YOU CAN EMBRACE A HAPPY, HEALTHY AND REFRESHING LIFESTYLE.

Green Square benefits from a prime position next to Lampton Park, with some homes enjoying leafy parkland views. Designed around a raised central garden, with car parking located underneath, these homes offer plenty of opportunities to connect with the outside. All have balconies or terraces, while some duplexes have their own garden too. There are also two sky gardens, the perfect place to relax as the sun sets over London.

Ample cycle storage is provided on the ground floor of Green Square, so that you can travel by bicycle easily and conveniently.

A concierge service, conveniently located on the ground floor of the neighbouring block, provides a 12 hour a day, 7 day a week service and is available to all apartments. From handling your dry cleaning to receiving deliveries whilst you away, this personal service is here to make life at Lampton Parkside even easier.

Attractive gardens, landscaping and leafy streets create a welcoming environment, where residents can pause, meet and form friendships. Neighbouring Lampton Park features 40 acres of green space, with sports fields, tennicourts, bowling green, playground, wooded areas and historic rose garden. And with Hounslow's tube station just a four-minute walk and town centre less than half a mile away, you have everything you need on your doorstep.





APARTMENTS AND DUPLEXES SPECIFICATION

APARTMENTS AND DUPLEXES ARE LIGHT, COMFORTABLE AND BEAUTIFULLY FINISHED, WITH FLEXIBLE SPACES WHERE YOU CAN WORK, RELAX, SOCIALISE AND ENTERTAIN.



KITCHEN

- Matt finish handleless units with soft close to doors and drawers
- Caesarstone worktop with matching upstands and splashback behind hob
- Induction hob
- Integrated single oven
- Integrated microwave
- Integrated compact combi oven/ microwave (to studios)
- Integrated dishwasher
- Integrated fridge/freezer or fridge with freezer compartment to studios
- Integrated cooker hood
- Stainless steel undermounted sink with contemporary brushed steel mixer tap
- LED feature lighting to wall units
- Washer/dryer (freestanding in hallway cupboard)

Kitchen designs and layouts vary; please speak to our Sales Executives for further information

EN-SUITE

- Low profile shower tray with glass shower door
- Feature mirror with shelf to match vanity top (where layout allows)
- Heated chrome towel rail

BATHROOM

- Bath with shower over and glass screen
- Bath panel to match vanity top
- Feature mirror with shelf (where layout allows)
- Heated chrome towel rail

DECORATIVE FINISHES

- Painted front entrance door with multi-point locking system
- High efficiency double glazed aluminium timber composite windows
- Timber staircase with carpeted treads and risers to duplexes
- White painted flush internal doors with contemporary dual finish ironmongery

- Built in mirrored wardrobe with sliding doors to principal bedroom
- Square cut skirting and architrave
- Walls painted in white emulsion
- Smooth ceilings in white emulsion

FLOOR FINISHES

- Amtico flooring to entrance hall, kitchen/living/dining room, bathroom, en-suite and WC, lower floor living rooms to duplexes and throughout studios
- Carpet to bedrooms, upper floor living room, stairs and landing to duplexes

HEATING AND WATER

- Underfloor heating throughout each apartment
- Heated chrome towel rails to bathroom and en-suite
- Heating via communal heating plant

ELECTRICAL

- Downlights to entrance hall, kitchen/living/dining room, kitchen/ dining room, bathroom, en-suite and WC
- Pendant fittings to separate living room and all bedrooms
- LED feature lighting to wall units in kitchen
- Shaver sockets to bathroom and en-suite
- TV, BT and data points to selected locations
- Wiring for customer's own broadband connection
- Pre-wired for customer's own Sky Q connection
- Video entry system to every apartment accessed from communal core, linked to main entrance door
- External lighting to balcony/terrace
- Hard-wired smoke and heat detectors
- Sprinkler system to all apartments
- Spur for customer's own installation of security alarm panel

EXTERNAL FINISHES

- Porcelain tiles to balconies
- Private terraces to first floor apartments and duplexes, with artificial turf and/or paving

COMMUNAL AREAS

- Fob controlled access system to entrance lobby where apartments accessed off communal core
- Lift access to all floors where accessed off main communal core
- Cycle and bin storage space
- Letterboxes provided within communal entrance lobby
- Communal roof terraces

PARKING

- Allocated parking space available to selected plots
- Electric car charging points available to selected parking spaces


CONSTRUCTION

- Steel reinforced concrete frame with outer brickwork, cavity filled with insulation
- Concrete floors
- Exterior treatments are a combination of buff, brown and red facing bricks with biodiverse roofs

GENERAL

- 10 year NHBC warranty
- 999 year lease
- A service charge will be payable for the maintenance of the shared facilities and communal areas

The apartment buildings, landscaped area and the shared facilities at Lampton Parkside will be managed and maintained by Notting Hill Genesis. All residents will be required to pay annual service charge contributions for the management, repair and maintenance of these areas, which will be collected by Notting Hill Genesis. We are unable to accommodate any individual changes, additions or amendments to the specification, layout or plans to any individual home. Please note that it may not be possible to obtain the products as referred to in the specification; in such cases a similar alternative will be provided. Hill reserve the right to make these changes



SITE PLAN



RESIDENTS' PARKING (GROUND)



RESIDENTS' GARDEN (FLOOR 1)



GREEN SQUARE

APARTMENTS & DUPLEXES



N



GREEN SQUARE GROUND WEST

Kitchen/Living/Dining

3.20m x 6.25m 10'5" x 20'6"

3.90m x 3.70m

Garden 9.30m x 1.45m 30'6" x 4'9"

G1.3-2 bedroom apartment

Kitchen/Living/Dining

4.35m x 6.25m 14'3" x 20'6"

Principal Bedroom

3.35m x 4.65m 10'11" x 15'3" Bedroom 2

11'11" x 9'10" 3.65m x 3.00m

Garden

11.55m x 1.40m 37′10″ x 4′7″

G1.4-2 bedroom apartment

Kitchen/Living/Dining

5.10m x 6.25m 16'8" x 20'6"

Principal Bedroom

4.50m x 3.40m 14'9" x 11'1" Bedroom 2

3.95m x 3.30m 12'11" x 10'9"

Garden

7.10m x 16.90m 23'3" x 55'5"

See page 48 for details

G1.1–3 bedroom apartment

12'7" x 10'5" 3.85m x 3.20m

Garden

12.95m x 10.15m 42′5″ x 33′3″

Kitchen/Living/Dining

4.45m x 7.95m 14'7" x 26'0"

Principal Bedroom 2.75m x 4.65m

Bedroom 2

Bedroom 3 2.50m x 3.45m

G2.1-2 bedroom duplex (lower)

G2.2-2 bedroom duplex (lower)

See page 48 for details

G4.1-2 bedroom duplex (lower)

See page 49 for details

G4.2-2 bedroom duplex (lower)

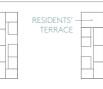
See page 48 for details

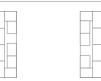
Floor 6

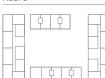
Floor 5

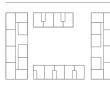
Floor 8

Floor 7



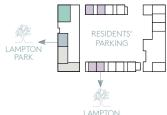




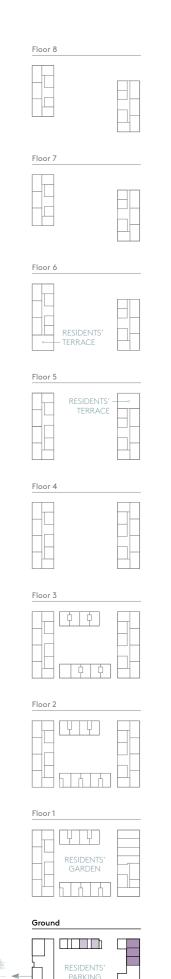




Ground



Apartment layouts provide approximate measurements only and are subject to planning. Dimensions, which are taken from the indicated points of measurements are for guidance only and are not intended to be used for window treatments or items of furniture. Bathroom and kitchen layouts are indicative only and are subject to change. Wardrobe size and position may vary. The information contained within this document does not constitute part of any offer, contract or warranty. Whilst the plans have been prepared with all due care for convenience of the intending purchaser, the information herein is a preliminary guide only.



GREEN SQUARE GROUND EAST

G2.3 – 2 bedroom duplex (lower)

See page 48 for details

G2.4-2 bedroom duplex (lower)

See page 48 for details

G4.3-2 bedroom duplex (lower)

See page 48 for details

G4.4-2 bedroom duplex (lower)

See page 48 for details

G4.5-2 bedroom duplex (lower)

See page 48 for details

G3.1-3 bedroom duplex (lower)

See page 50 for details

G3.2-3 bedroom duplex (lower)

See page 51 for details

G3.3-3 bedroom duplex (lower)

See page 51 for details

G3.4-3 bedroom duplex (lower)

See page 52 for details



Apartment layouts provide approximate measurements only and are subject to planning. Dimensions, which are taken from the indicated points of measurements are for guidance only and are not intended to be used for window treatments or items of furniture. Bathroom and kitchen layouts are indicative only and are subject to change. Wardrobe size and position may vary. The information contained within this document does not constitute part of any offer, contract or warranty. Whilst the plans have been prepared with all due care for convenience of the intending purchaser, the information herein is a preliminary guide only.

2 bedroom duplex

C = Cupboard W = Wardrobe

3 bedroom duplex

R = Riser US = Utility Store



GREEN SQUARE FLOOR 1 WEST

G1.5-1 bedroom apartment

Kitchen/Living/Dining

5.05m x 6.35m 16'6" x 20'9"

3.25m x 4.05m

G1.6-1 bedroom apartment

Kitchen/Living/Dining

4.60m x 6.35m

Bedroom

11'3" x 12'9" 3.45m x 3.90m

Kitchen/Living/Dining

6.25m x 3.95m 20'6" x 12'11"

Bedroom

3.00m x 4.00m 9′10″ x 13′1″

Kitchen/Living/Dining

6.25m x 3.95m 20'6" x 12'11"

Bedroom

3.00m x 4.00m 9'10" x 13'1"

G1.13 – 1 bedroom apartment

Kitchen/Living/Dining

4.60m x 6.35m 15'1" x 20'9"

Bedroom

3.45m x 3.90m 11'3" x 12'9"

G1.8-2 bedroom apartment

Kitchen/Living/Dining

4.10m x 6.35m 13'5" x 20'9"

Principal Bedroom

2.80m x 4.15m 9'2" x 13'7"

Bedroom 2

4.15m x 2.90m 13'7" x 9'6"

Kitchen/Living/Dining

Principal Bedroom

3.55m x 3.00m 11'7" x 9'10"

Kitchen/Living/Dining

4.05m x 6.25m 13'3" x 20'6"

Principal Bedroom

10'9" x 12'11"

11'7" x 9'10"

G1.11-2 bedroom apartment

Kitchen/Living/Dining

4.10m x 6.35m 13'5" x 20'9"

Bedroom 2

13′7″ x 9′6″ 4.15m x 2.90m

G2.1-2 bedroom duplex (upper)

See page 48 for details

G2.2-2 bedroom duplex (upper)

See page 48 for details"

G4.1-2 bedroom duplex (upper)

See page 49 for details

G4.2-2 bedroom duplex (upper)

See page 48 for details

G1.9-2 bedroom apartment

4.05m x 6.20m 13'3" x 20'4"

4.15m x 2.75m

Bedroom 2

G1.10 – 2 bedroom apartment

3.30m x 3.95m

Bedroom 2

3.55m x 3.00m

Principal Bedroom

2.80m x 4.15m 9'2" x 13'7"

Floor 7

Floor 8



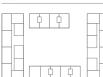
Floor 6

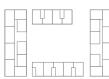


Floor 5

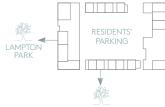






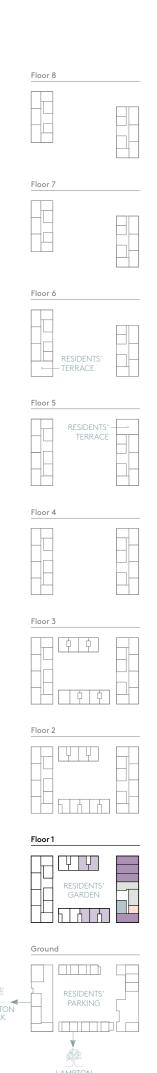






Apartment layouts provide approximate measurements only and are subject to planning. Dimensions, which are taken from the indicated points of measurements are for guidance only and are not intended to be used for window treatments or items of furniture. Bathroom and kitchen layouts are indicative only and are subject to change. Wardrobe size and position may vary. The information contained within this document does not constitute part of any offer, contract or warranty. Whilst the plans have been prepared with all due care for convenience of the intending purchaser, the information herein is a preliminary guide only.

1 bedroom apartment 2 bedroom apartment 2 bedroom duplex



GREEN SQUARE FLOOR 1 EAST

G3.6 – studio apartment

Living Area

5.30m x 3.50m 17'4" x 11'5"

3.20m x 2.65m

Kitchen/Living/Dining

5.3m x 6.25m Bedroom 3.35m x 4.10m 10'11" x 13'5"

Podium Garden

10.9m x 3.60m 35'9" x 11'9"

G3.7-2 bedroom apartment

13'7" x 9'0"

13′1″ x 9′0″

20'9" x 9'0"

Kitchen/Living/Dining 4.05m x 6.20m 13'3" x 20'4"

Principal Bedroom

4.15m x 2.75m

Bedroom 2

3.55m x 3.00m 11'7" x 9'10"

G3.8-2 bedroom apartment

Kitchen/Living/Dining

6.55m x 4.75m 21'5" x 15'6"

Principal Bedroom 4.00m x 2.75m

Bedroom 2

6.35m x 2.75m

G2.3-2 bedroom duplex (upper)

See page 48 for details

G2.4-2 bedroom duplex (upper)

See page 48 for details

G4.3-2 bedroom duplex (upper)

See page 48 for details

G4.4-2 bedroom duplex (upper)

See page 48 for details

G4.5 – 2 bedroom duplex (upper)

See page 48 for details

G3.1-3 bedroom duplex (upper)

See page 50 for details

G3.2-3 bedroom duplex (upper)

See page 51 for details

G3.3-3 bedroom duplex (upper)

See page 51 for details

G3.4-3 bedroom duplex (upper)

See page 52 for details



2 bedroom duplex

Apartment layouts provide approximate measurements only and are subject to planning. Dimensions, which are taken from the indicated points of measurements are for guidance only and are not intended to be used for window treatments or items of furniture. Bathroom and kitchen layouts are indicative only and are subject to change. Wardrobe size and position may vary. The information contained within this document does not constitute part of any offer, contract or warranty. Whilst the plans have been prepared with all due care for convenience of the intending purchaser, the information herein is a preliminary guide only.



FLOOR 2 WEST

Kitchen/Living/Dining

5.05m x 6.35m 16'6" x 20'9"

3.25m x 4.05m 10'7" x 13'3"

Kitchen/Living/Dining

4.60m x 6.35m 15'1" x 20'9" Bedroom

3.45m x 3.90m 11'3" x 12'9"

Kitchen/Living/Dining

6.25m x 3.95m 20'6" x 12'11"

Bedroom

3.00m x 4.00m 9'10" x 13'1"

Kitchen/Living/Dining

6.25m x 3.95m 20'6" x 12'11"

Bedroom

3.00m x 4.00m 9'10" x 13'1"

G1.22-1 bedroom apartment

Kitchen/Living/Dining

4.60m x 6.35m 15'1" x 20'9"

Bedroom

3.45m x 3.90m 11'3" x 12'9"

G1.17 – 2 bedroom apartment

Kitchen/Living/Dining

4.10m x 6.35m 13'5" x 20'9"

Principal Bedroom

2.80m x 4.15m 9'2" x 13'7"

Bedroom 2

4.15m x 2.90m 13′7″ x 9′6″

Kitchen/Living/Dining

4.05m x 6.20m 13'3" x 20'4"

Principal Bedroom

Bedroom 2

3.55m x 3.00m 11'7" x 9'10"

Kitchen/Living/Dining

4.05m x 6.25m 13'3" x 20'6"

Principal Bedroom

3.30m x 3.95m 10'9" x 12'11"

11'7" x 9'10" 3.55m x 3.00m

G1.20 – 2 bedroom apartment

Bedroom 2

G2.5 – 3 bedroom duplex (lower)

See page 53 for details

G2.6-3 bedroom duplex (lower)

See page 53 for details

G4.6-3 bedroom duplex (lower)

See page 54 for details

See page 53 for details

G1.18 – 2 bedroom apartment

4.15m x 2.75m

G1.19 – 2 bedroom apartment

Bedroom 2

Kitchen/Living/Dining 4.10m x 6.35m 13'5" x 20'9"

Principal Bedroom

2.80m x 4.15m 9'2" x 13'7"

13′7″ x 9′6″ 4.15m x 2.90m

G4.8-3 bedroom duplex (lower)

Floor 8

Floor 7

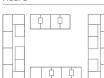
Floor 6

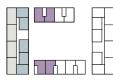


Floor 5



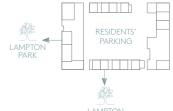






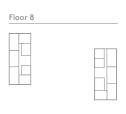
Floor 1

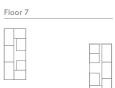


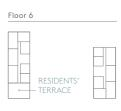


Apartment layouts provide approximate measurements only and are subject to planning. Dimensions, which are taken from the indicated points of measurements are for guidance only and are not intended to be used for window treatments or items of furniture. Bathroom and kitchen layouts are indicative only and are subject to change. Wardrobe size and position may vary. The information contained within this document does not constitute part of any offer, contract or warranty. Whilst the plans have been prepared with all due care for convenience of the intending purchaser, the information herein is a preliminary guide only.

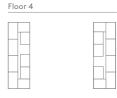
1 bedroom apartment 2 bedroom apartment 3 bedroom duplex



















GREEN SQUARE FLOOR 2 EAST

G3.9-1 bedroom apartment

Kitchen/Living/Dining
4.60m x 6.35m 15'1" x 20'9"
Bedroom
3.45m x 3.90m 11'3" x 12'9"

G3.10 – 1 bedroom apartment

Kitchen/Living/Dining 6.25m x 3.95m 20'6" x 12'11" Bedroom 3.00m x 4.00m 9'10" x 13'1"

G3.15-1 bedroom apartment

Kitchen/Living/Dining 6.25m x 3.95m 20′6″ x 12′11″ Bedroom 3.00m x 4.00m 9′10″ x 13′1″

| G3.16–1 bedroom apartment

Kitchen/Living/Dining 4.60m x 6.35m 15'1" x 20'9" Bedroom 3.45m x 3.90m 11'3" x 12'9"

G3.17-1 bedroom apartment

Kitchen/Living/Dining 5.05m x 6.35m 16'6" x 20'9" Bedroom 3.25m x 4.05m 10'7" x 13'3"

G3.11-2 bedroom apartment

4.10m x 6.35m 13′5″ x 20′9″

Principal Bedroom
2.80m x 4.15m 9′2″ x 13′7″

Bedroom 2
4.15m x 2.90m 13′7″ x 9′6″

Kitchen/Living/Dining

G3.12-2 bedroom apartment

Kitchen/Living/Dining
4.05m x 6.15m 13'3" x 20'2"

Principal Bedroom
2.75m x 3.90m 9'0" x 12'9"

Bedroom 2
4.35m x 2.85m 14'3" x 9'4"

G3.13 – 2 bedroom apartment

Kitchen/Living/Dining
4.15m x 6.25m 13'7" x 20'6"

Principal Bedroom
2.75m x 3.95m 9'0" x 12'11"

Bedroom 2
4.20m x 3.05m 13'9" x 10'0"

G3.14 – 2 bedroom apartment

Kitchen/Living/Dining
4.10m x 6.35m 13'5" x 20'9"

Principal Bedroom
2.80m x 4.15m 9'2" x 13'7"

Bedroom 2
4.15m x 2.90m 13'7" x 9'6"

G2.7-3 bedroom duplex (lower)

See page 53 for details

G2.8-3 bedroom duplex (lower)

See page 53 for details

G4.7-3 bedroom duplex (lower)

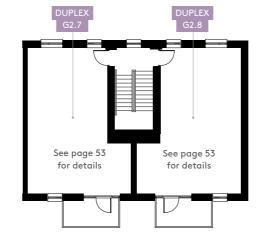
See page 53 for details

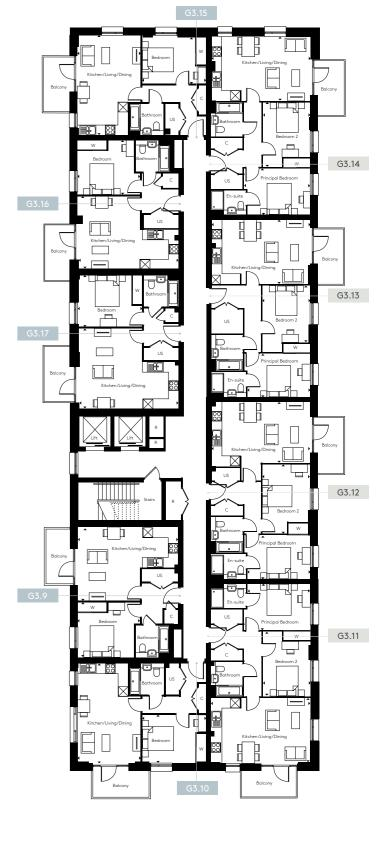
G4.9-3 bedroom duplex (lower)

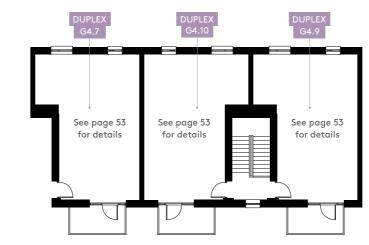
See page 53 for details

G4.10 – 3 bedroom duplex (lower)

See page 53 for details







C = Cupboard W = Wardrobe R = Riser US = Utility Store





FLOOR 3 WEST

Kitchen/Living/Dining

5.05m x 6.35m 16'6" x 20'9"

3.25m x 4.05m 10'7" x 13'3"

Kitchen/Living/Dining

4.60m x 6.35m 15'1" x 20'9"

Bedroom

3.45m x 3.90m 11'3" x 12'9"

Kitchen/Living/Dining

6.25m x 3.95m 20'6" x 12'11"

Bedroom

3.00m x 4.00m 9'10" x 13'1"

Kitchen/Living/Dining

6.25m x 3.95m 20'6" x 12'11"

Bedroom

3.00m x 4.00m 9'10" x 13'1"

G1.31–1 bedroom apartment

Kitchen/Living/Dining

4.60m x 6.35m 15'1" x 20'9"

Bedroom

3.45m x 3.90m 11'3" x 12'9"

G1.26-2 bedroom apartment

Kitchen/Living/Dining

4.10m x 6.35m 13'5" x 20'9"

Principal Bedroom

2.80m x 4.15m 9'2" x 13'7"

Bedroom 2

4.15m x 2.90m 13′7″ x 9′6″

4.15m x 2.75m

Bedroom 2

3.55m x 3.00m

G1.28 – 2 bedroom apartment

Kitchen/Living/Dining

4.05m x 6.25m 13'3" x 20'6"

Principal Bedroom

10'9" x 12'11"

Bedroom 2

11'7" x 9'10" 3.55m x 3.00m

G1.29 – 2 bedroom apartment

Kitchen/Living/Dining

9'2" x 13'7"

Bedroom 2

13′7″ x 9′6″ 4.15m x 2.90m

See page 53 for details

G2.6-3 bedroom duplex (upper)

See page 53 for details

G4.6-3 bedroom duplex (upper)

See page 54 for details

G4.8-3 bedroom duplex (upper)

See page 53 for details

G1.27 – 2 bedroom apartment

4.05m x 6.20m 13'3" x 20'4"

4.10m x 6.35m

Principal Bedroom

Kitchen/Living/Dining

Principal Bedroom

11'7" x 9'10"

3.30m x 3.95m

13'5" x 20'9"

2.80m x 4.15m

G2.5 – 3 bedroom duplex (upper)

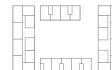
Floor 8

Floor 7

Floor 6

Floor 5

RESIDENTS'



中中中





Apartment layouts provide approximate measurements only and are subject to planning. Dimensions, which are taken from the indicated points of measurements are for guidance only and are not intended to be used for window treatments or items of furniture. Bathroom and kitchen layouts are indicative only and are subject to change. Wardrobe size and position may vary. The information contained within this document does not constitute part of any offer, contract or warranty. Whilst the plans have been prepared with all due care for convenience of the intending purchaser, the information herein is a preliminary guide only.

1 bedroom apartment 2 bedroom apartment 3 bedroom duplex



GREEN SQUARE FLOOR 3 EAST

Kitchen/Living/Dining

4.60m x 6.35m 15'1" x 20'9"

11'3" x 12'9" 3.45m x 3.90m

Kitchen/Living/Dining

6.25m x 3.95m 20'6" x 12'11"

Bedroom

9′10″ x 13′1″ 3.00m x 4.00m

Kitchen/Living/Dining

6.25m x 3.95m 20'6" x 12'11"

3.00m x 4.00m 9'10" x 13'1"

Kitchen/Living/Dining

4.60m x 6.35m 15'1" x 20'9"

Bedroom

3.45m x 3.90m 11'3" x 12'9"

Kitchen/Living/Dining

5.05m x 6.35m 16'6" x 20'9"

Bedroom

3.25m x 4.05m 10'7" x 13'3"

G3.20 – 2 bedroom apartment

Kitchen/Living/Dining

4.10m x 6.35m 13'5" x 20'9"

Principal Bedroom

9'2" x 13'7" 2.80m x 4.15m

Bedroom 2

4.15m x 2.90m 13′7″ x 9′6″

G3.21-2 bedroom apartment

9'0" x 12'9"

Kitchen/Living/Dining

4.05m x 6.15m 13'3" x 20'2"

Principal Bedroom

2.75m x 3.90m

Bedroom 2

4.35m x 2.85m 14'3" x 9'4"

G3.22-2 bedroom apartment

Kitchen/Living/Dining

4.15m x 6.25m 13'7" x 20'6"

Principal Bedroom

2.75m x 3.95m 9'0" x 12'11"

Bedroom 2

4.20m x 3.05m 13'9" x 10'0"

G3.23 – 2 bedroom apartment

Kitchen/Living/Dining

4.10m x 6.35m 13′5″ x 20′9″

Principal Bedroom

2.80m x 4.15m 9'2" x 13'7"

Bedroom 2

4.15m x 2.90m 13'7" x 9'6"

G2.7-3 bedroom duplex (upper)

See page 53 for details

G2.8 – 3 bedroom duplex (upper)

See page 53 for details

G4.7-3 bedroom duplex (upper)

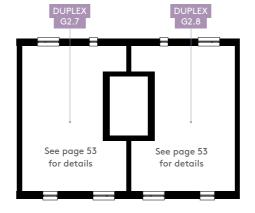
See page 53 for details

G4.9-3 bedroom duplex (upper)

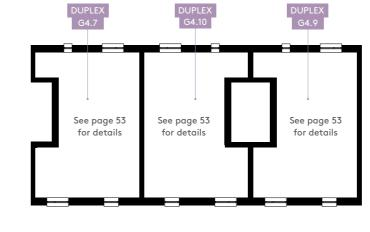
See page 53 for details

G4.10 – 3 bedroom duplex (upper)


See page 53 for details

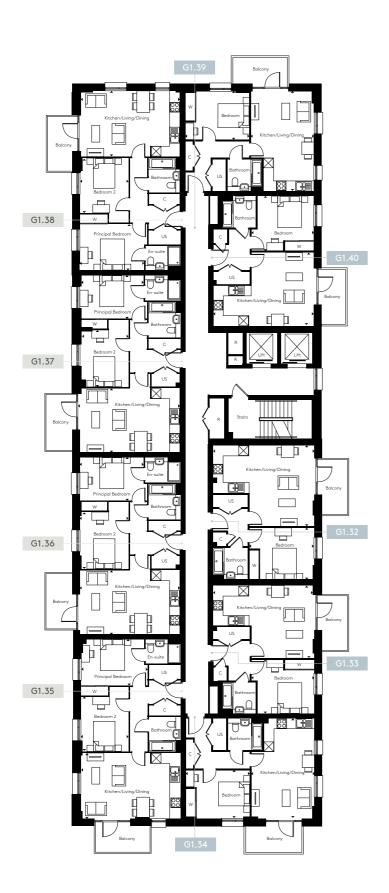












FLOOR 4 WEST

Kitchen/Living/Dining

5.05m x 6.35m 16'6" x 20'9"

3.25m x 4.05m 10'7" x 13'3"

G1.33-1 bedroom apartment

Kitchen/Living/Dining

4.60m x 6.35m 15'1" x 20'9"

Bedroom

3.45m x 3.90m 11'3" x 12'9"

G1.34 – 1 bedroom apartment

Kitchen/Living/Dining

6.25m x 3.95m 20'6" x 12'11"

Bedroom

3.00m x 4.00m 9'10" x 13'1"

Kitchen/Living/Dining

6.25m x 3.95m 20'6" x 12'11"

Bedroom

3.00m x 4.00m 9'10" x 13'1"

Kitchen/Living/Dining

4.60m x 6.35m 15'1" x 20'9"

Bedroom

3.45m x 3.90m 11'3" x 12'9"

G1.35 – 2 bedroom apartment

Kitchen/Living/Dining

Principal Bedroom 2.80m x 4.15m 9'2" x 13'7"

Bedroom 2

G1.36 – 2 bedroom apartment

Kitchen/Living/Dining

Principal Bedroom

4.15m x 2.75m 13′7″ x 9′0″

Bedroom 2

3.55m x 3.00m 11′7″ x 9′10″

G1.37 – 2 bedroom apartment

4.05m x 6.25m 13'3" x 20'6"

Principal Bedroom

3.55m x 3.00m 11'7" x 9'10"

G1.38 – 2 bedroom apartment

13′5″ x 20′9″ 4.10m x 6.35m

Principal Bedroom 2.80m x 4.15m 9'2" x 13'7"

4.15m x 2.90m 13′7″ x 9′6″

4.10m x 6.35m 13'5" x 20'9"

4.15m x 2.90m 13'7" x 9'6"

4.05m x 6.20m 13'3" x 20'4"

Kitchen/Living/Dining

3.30m x 3.95m 10'9" x 12'11"

Bedroom 2

Kitchen/Living/Dining

Bedroom 2



Floor 5

Floor 8

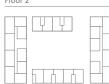
Floor 7

Floor 6













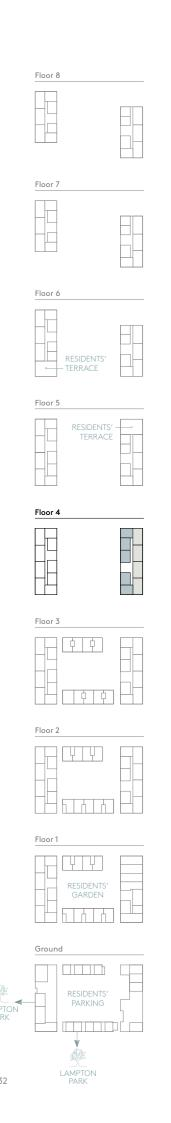




Apartment layouts provide approximate measurements only and are subject to planning. Dimensions, which are taken from the indicated points of measurements are for guidance only and are not intended to be used for window treatments or items of furniture. Bathroom and kitchen layouts are indicative only and are subject to change. Wardrobe size and position may vary. The information contained within this document does not constitute part of any offer, contract or warranty. Whilst the plans have been prepared with all due care for convenience of the intending purchaser, the information herein is a preliminary guide only.

1 bedroom apartment

2 bedroom apartment



GREEN SQUARE FLOOR 4 EAST

Kitchen/Living/Dining

4.60m x 6.35m 15'1" x 20'9"

Bedroom

3.45m x 3.90m 11'3" x 12'9"

G3.28 – 1 bedroom apartment

Kitchen/Living/Dining

6.25m x 3.95m 20'6" x 12'11"

Bedroom

3.00m x 4.00m 9'10" x 13'1"

Kitchen/Living/Dining

6.25m x 3.95m 20'6" x 12'11"

3.00m x 4.00m 9'10" x 13'1"

G3.34–1 bedroom apartment

Kitchen/Living/Dining

4.60m x 6.35m 15'1" x 20'9"

Bedroom

3.45m x 3.90m 11'3" x 12'9"

G3.35 – 1 bedroom apartment

Kitchen/Living/Dining

5.05m x 6.35m 16'6" x 20'9"

Bedroom

3.25m x 4.05m 10'7" x 13'3"

G3.29 – 2 bedroom apartment

Kitchen/Living/Dining

4.10m x 6.35m 13'5" x 20'9"

Principal Bedroom 2.80m x 4.15m 9'2" x 13'7"

G3.30 – 2 bedroom apartment

4.05m x 6.15m 13'3" x 20'2"

Principal Bedroom

2.75m x 3.90m 9'0" x 12'9"

G3.31-2 bedroom apartment

4.15m x 6.25m 13'7" x 20'6"

Principal Bedroom

G3.32-2 bedroom apartment

2.80m x 4.15m 9'2" x 13'7"

Bedroom 2

Bedroom 2 4.15m x 2.90m 13'7" x 9'6"

Kitchen/Living/Dining

Bedroom 2

4.35m x 2.85m 14'3" x 9'4"

Kitchen/Living/Dining

2.75m x 3.95m 9'0" x 12'11"

Bedroom 2

4.20m x 3.05m 13'9" x 10'0"

Kitchen/Living/Dining 4.10m x 6.35m 13'5" x 20'9"

Principal Bedroom

4.15m x 2.90m 13′7″ x 9′6″

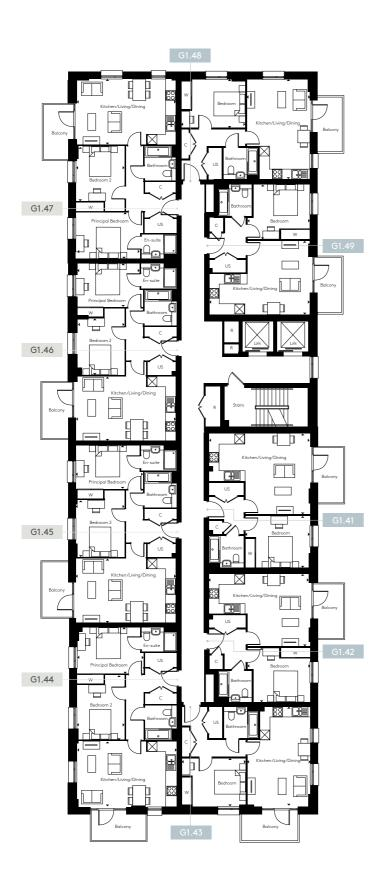


1 bedroom apartment 2 bedroom apartment



indicated points of measurements are for guidance only and are not intended to be used for window treatments or items of furniture. Bathroom and kitchen layouts are indicative only and are subject to change. Wardrobe size and position may vary. The information contained within this document does not constitute part of any offer, contract or warranty. Whilst the plans have been prepared with all due care for convenience of the intending purchaser, the information herein is a preliminary guide only.

Apartment layouts provide approximate measurements only and are subject to planning. Dimensions, which are taken from the



FLOOR 5 WEST

Kitchen/Living/Dining

5.05m x 6.35m 16'6" x 20'9"

3.25m x 4.05m 10'7" x 13'3"

Kitchen/Living/Dining

4.60m x 6.35m 15'1" x 20'9"

Bedroom

3.45m x 3.90m 11'3" x 12'9"

Kitchen/Living/Dining

6.25m x 3.95m 20'6" x 12'11"

3.00m x 4.00m 9'10" x 13'1"

Kitchen/Living/Dining

6.25m x 3.95m 20'6" x 12'11"

Bedroom

3.00m x 4.00m 9'10" x 13'1"

G1.49 – 1 bedroom apartment

Kitchen/Living/Dining

4.60m x 6.35m 15'1" x 20'9"

Bedroom

3.45m x 3.90m 11'3" x 12'9"

4.10m x 6.35m 13'5" x 20'9"

Principal Bedroom 2.80m x 4.15m 9'2" x 13'7"

G1.45 – 2 bedroom apartment

Kitchen/Living/Dining

4.05m x 6.20m 13'3" x 20'4"

Principal Bedroom

4.15m x 2.75m 13′7″ x 9′0″

Bedroom 2

G1.46 – 2 bedroom apartment

4.05m x 6.25m 13'3" x 20'6"

Principal Bedroom

3.55m x 3.00m 11′7″ x 9′10″

G1.47 – 2 bedroom apartment

Kitchen/Living/Dining

13′5″ x 20′9″ 4.10m x 6.35m

Principal Bedroom 9'2" x 13'7"

Bedroom 2

4.15m x 2.90m 13′7″ x 9′6″

G1.44-2 bedroom apartment

Kitchen/Living/Dining

Bedroom 2

4.15m x 2.90m 13'7" x 9'6"

3.55m x 3.00m 11′7″ x 9′10″

Kitchen/Living/Dining

3.30m x 3.95m 10'9" x 12'11"

Bedroom 2

2.80m x 4.15m

Floor 8

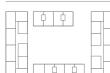
Floor 7

Floor 6

Floor 5



RESIDENTS'



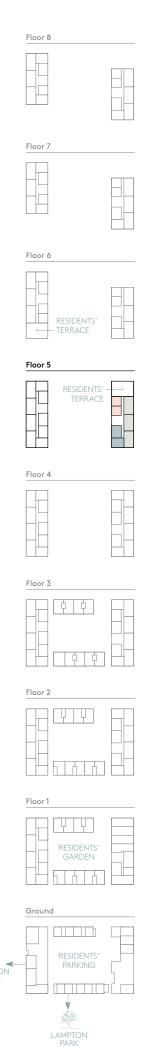






Apartment layouts provide approximate measurements only and are subject to planning. Dimensions, which are taken from the indicated points of measurements are for guidance only and are not intended to be used for window treatments or items of furniture. Bathroom and kitchen layouts are indicative only and are subject to change. Wardrobe size and position may vary. The information contained within this document does not constitute part of any offer, contract or warranty. Whilst the plans have been prepared with all due care for convenience of the intending purchaser, the information herein is a preliminary guide only.





GREEN SQUARE FLOOR 5 EAST

G3.41 – studio apartment

G3.42 – studio apartment

11'3" x 20'9"

13′5″ x 9′0″

Living Area

6.30m x 6.40m 20'7" x 20'11"

Living Area

Bedroom

Bedroom

Bedroom

3.45m x 6.35m

4.10m x 2.75m

Kitchen/Living/Dining

Kitchen/Living/Dining

4.60m x 6.35m 15'1" x 20'9"

3.45m x 3.90m 11′3″ x 12′9″

6.25m x 3.95m 20'6" x 12'11"

3.00m x 4.00m 9'10" x 13'1"

4.10m x 6.35m 13'5" x 20'9"

Kitchen/Living/Dining

Principal Bedroom

2.80m x 4.15m 9'2" x 13'7"

Bedroom 2

4.15m x 2.90m 13'7" x 9'6"

G3.39 – 2 bedroom apartment

G3.38 – 2 bedroom apartment

Kitchen/Living/Dining

4.05m x 6.15m 13'3" x 20'2"

Principal Bedroom

2.75m x 3.90m 9'0" x 12'9"

Bedroom 2 4.35m x 2.85m 14'3" x 9'4"

G3.40-2 bedroom apartment

Kitchen/Living/Dining

6.05m x 3.70m 19'10" x 12'1"

3.05m x 5.60m

Principal Bedroom 10'0" x 18'4"

Bedroom 2

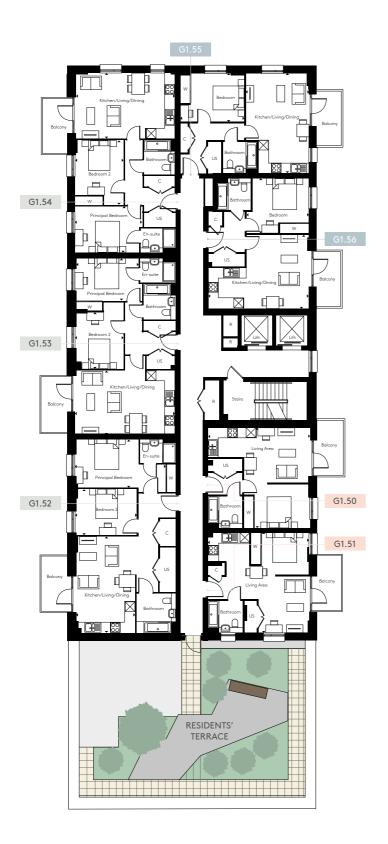
2.85m x 3.80m 9'4" x 12'5"



Apartment layouts provide approximate measurements only and are subject to planning. Dimensions, which are taken from the indicated points of measurements are for guidance only and are not intended to be used for window treatments or items of furniture. Bathroom and kitchen layouts are indicative only and are subject to change. Wardrobe size and position may vary. The information contained within this document does not constitute part of any offer, contract or warranty. Whilst the plans have been prepared with all due care for convenience of the intending purchaser, the information herein is a preliminary guide only.







FLOOR 6 WEST

G1.50 – studio apartment

Living Area 3.45m x 6.35m

11′3″ x 20′9″

13′5″ x 9′0″ 4.10m x 2.75m

G1.51-studio apartment

Living Area

3.50m x 3.10m 11'5" x 10'2"

Kitchen 6′10″ x 8′6″

2.10m x 2.60m Bedroom

2.60m x 3.00m 8'6" x 9'10"

G1.55-1 bedroom apartment

Kitchen/Living/Dining

6.25m x 3.95m 20'6" x 12'11"

Bedroom

3.00m x 4.00m 9'10" x 13'1"

Kitchen/Living/Dining

4.60m x 6.35m 15'1" x 20'9"

Bedroom

3.45m x 3.90m 11'3" x 12'9"

G1.52-2 bedroom apartment

Bedroom 2

G1.53 – 2 bedroom apartment

Principal Bedroom

3.30m x 3.95m 10'9" x 12'11"

3.55m x 3.00m 11′7″ x 9′10″

G1.54-2 bedroom apartment

4.10m x 6.35m 13'5" x 20'9"

13′7″ x 9′6″ 4.15m x 2.90m

Kitchen/Living/Dining

6.05m x 3.65m 19'10" x 11'11"

Principal Bedroom 10'0" x 18'4" 3.05m x 5.60m

2.85m x 3.65m 9'4" x 11'11"

Kitchen/Living/Dining

4.05m x 6.25m 13'3" x 20'6"

Bedroom 2

Kitchen/Living/Dining

Principal Bedroom

2.80m x 4.15m 9'2" x 13'7"

Bedroom 2

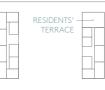
Floor 6

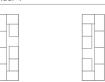
Floor 7


Floor 8



Floor 5

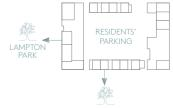




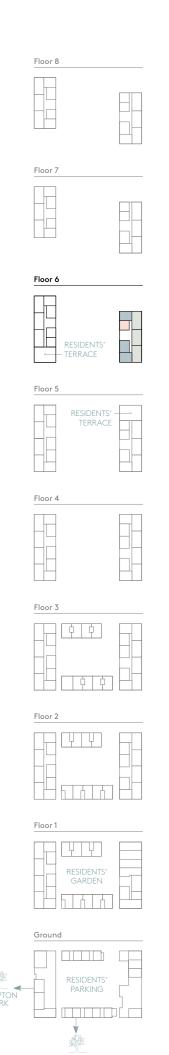








indicated points of measurements are for guidance only and are not intended to be used for window treatments or items of furniture. Bathroom and kitchen layouts are indicative only and are subject to change. Wardrobe size and position may vary. The information contained within this document does not constitute part of any offer, contract or warranty. Whilst the plans have been prepared with all due care for convenience of the intending purchaser, the information herein is a preliminary guide only.



GREEN SQUARE FLOOR 6 EAST

G3.49 – studio apartment

Living Room

3.45m x 6.35m 11'3" x 20'9" Bedroom 13′5″ x 9′0″ 4.10m x 2.75m

Kitchen/Living/Dining 4.60m x 6.35m 15'1" x 20'9" Bedroom

11′3″ x 12′9″ 3.45m x 3.90m

Kitchen/Living/Dining 6.25m x 3.95m 20'6" x 12'11"

3.00m x 4.00m 9'10" x 13'1"

Kitchen/Living/Dining

6.25m x 3.90m 20'6" x 12'9"

Bedroom

3.00m x 4.05m 9'10" x 13'3"

G3.45 – 2 bedroom apartment

Kitchen/Living/Dining

4.10m x 6.35m 13'5" x 20'9" Principal Bedroom

2.80m x 4.15m 9'2" x 13'7"

Bedroom 2

4.15m x 2.90m 13'7" x 9'6"

G3.46 – 2 bedroom apartment

Kitchen/Living/Dining

4.05m x 6.15m 13'3" x 20'2"

Principal Bedroom

2.75m x 3.90m 9'0" x 12'9"

Bedroom 2

4.35m x 2.85m 14'3" x 9'4"

G3.47 – 2 bedroom apartment

Kitchen/Living/Dining

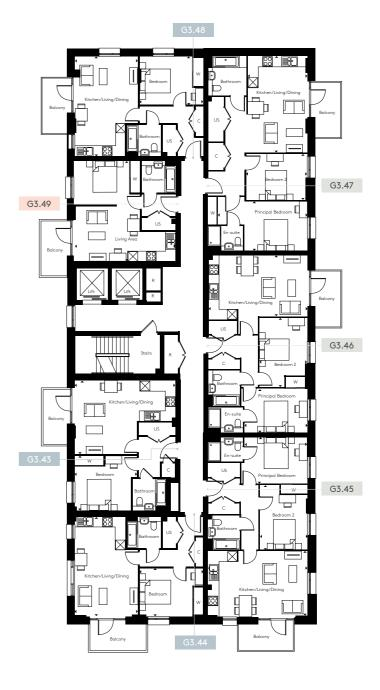
6.05m x 3.70m 19'10" x 12'1"

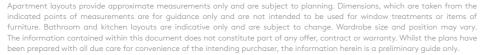
Principal Bedroom

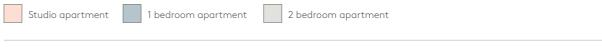
3.05m x 5.60m 10'0" x 18'4"

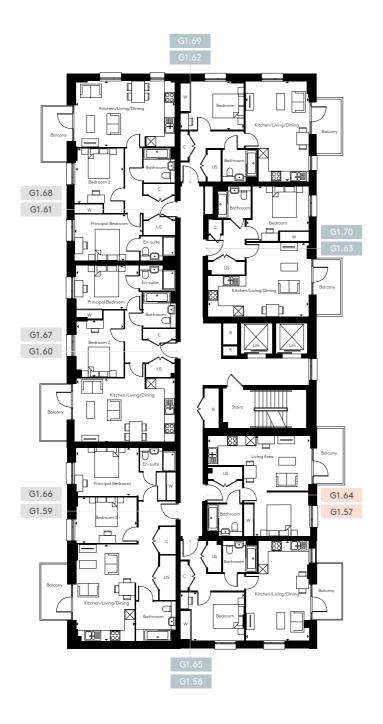
Bedroom 2

2.85m x 3.80m 9'4" x 12'5"









GREEN SQUARE FLOORS 7 AND 8 WEST

G1.57, G1.64 – studio apartment

Living Area

3.45m x 6.35m 11'3" x 20'9"

Bedroom

13′5″ x 9′0″ 4.10m x 2.75m

G1.58, G1.65–1 bedroom apartment

Kitchen/Living/Dining

6.25m x 3.90m 20'6" x 12'9"

Bedroom

3.00m x 4.05m 9'10" x 13'3"

Kitchen/Living/Dining

6.25m x 3.95m 20'6" x 12'11"

3.00m x 4.00m 9'10" x 13'1"

Kitchen/Living/Dining

4.60m x 6.35m 15'1" x 20'9"

Bedroom

3.45m x 3.90m 11'3" x 12'9"

Kitchen/Living/Dining

3.05m x 5.60m

10'0" x 18'4"

Kitchen/Living/Dining

Bedroom 2

11'7" x 9'10" 3.55m x 3.00m

4.10m x 6.35m 13'5" x 20'9"

9'2" x 13'7"

Bedroom 2

13′7″ x 9′6″ 4.15m x 2.90m

G1.59, G1.66-2 bedroom apartment

19'10" x 12'1"

Bedroom 2

G1.60, G1.67 – 2 bedroom apartment

13'3" x 20'6"

2.80m x 4.15m

6.05m x 3.70m

Principal Bedroom

2.85m x 3.80m 9'4" x 12'5"

4.05m x 6.25m

Principal Bedroom

3.30m x 3.95m 10'9" x 12'11"

G1.61, G1.68 – 2 bedroom apartment

Kitchen/Living/Dining

Principal Bedroom

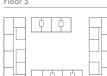
RESIDENTS'

Floor 8

Floor 7

Floor 6

Floor 5











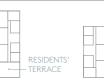
C = Cupboard W = Wardrobe R = Riser US = Utility Store

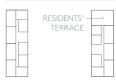
Floor 8

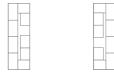


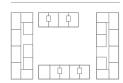
Floor 7

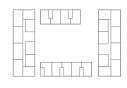
















GREEN SQUARE FLOORS 7 AND 8 EAST

G3.56, G3.63 – studio apartment

Living Area 3.45m x 6.35m 11'3" x 20'9" Bedroom 13′5″ x 9′0″ 4.10m x 2.75m

G3.50, G3.57–1 bedroom apartment

4.60m x 6.35m 15'1" x 20'9" Bedroom 11′3″ x 12′9″ 3.45m x 3.90m

Kitchen/Living/Dining 6.25m x 3.95m 20'6" x 12'11" 3.00m x 4.00m 9'10" x 13'1"

G3.55, G3.62-1 bedroom apartment

Kitchen/Living/Dining 6.25m x 3.90m 20'6" x 12'9" Bedroom 3.00m x 4.05m 9'10" x 13'3"

G3.52, G3.59-2 bedroom apartment

Kitchen/Living/Dining 4.10m x 6.35m 13′5″ x 20′9″ Principal Bedroom 2.80m x 4.15m 9'2" x 13'7" Bedroom 2 4.15m x 2.90m 13'7" x 9'6"

G3.53, G3.60-2 bedroom apartment

Kitchen/Living/Dining 4.05m x 6.15m 13′3″ x 20′2″ Principal Bedroom 2.75m x 3.90m 9'0" x 12'9" Bedroom 2 4.35m x 2.85m 14'3" x 9'4"

G3.54, G3.61-2 bedroom apartment

Kitchen/Living/Dining 6.05m x 3.70m 19'10" x 12'1" Principal Bedroom 3.05m x 5.60m 10'0" x 18'4" Bedroom 2 2.85m x 3.80m 9'4" x 12'5"

G3.61 G3.54 G3.63 G3.56 G3.60 G3.53 G3.52









Apartment layouts provide approximate measurements only and are subject to planning. Dimensions, which are taken from the indicated points of measurements are for guidance only and are not intended to be used for window treatments or items of furniture. Bathroom and kitchen layouts are indicative only and are subject to change. Wardrobe size and position may vary. The information contained within this document does not constitute part of any offer, contract or warranty. Whilst the plans have been prepared with all due care for convenience of the intending purchaser, the information herein is a preliminary guide only.

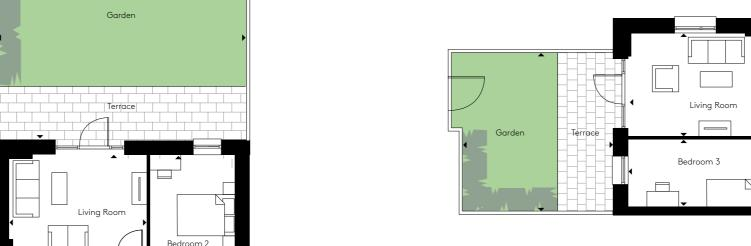


DUPLEX TYPE 1

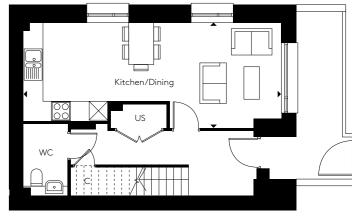
GREEN SQUARE

DUPLEX TYPE 2





Floor 1

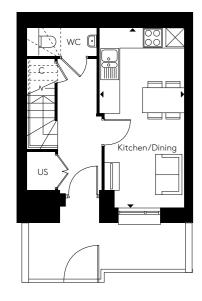


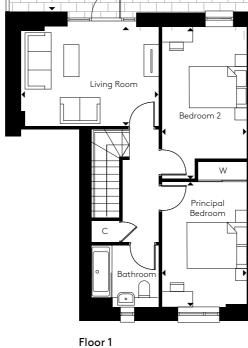
Principal Bedroom

Ground

49

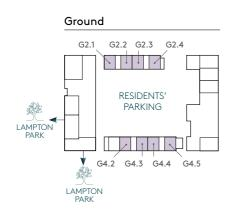
Ground

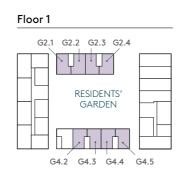




G2.1, G2.2*, G2.3[†], G2.4*, G4.2*, G4.3, G4.4*[†], G4.5 – 2 bedroom duplex

Kitchen/Dining
5.80m x 2.70m 19'0" x 8'10"
Living Room
3.20m x 3.65m 10'5" x 11'11"
Principal Bedroom
4.05m x 2.75m 13'3" x 9'0"
Bedroom 2
4.90m x 2.75m 16'0" x 9'0"
Podium Garden
7.05m x 6.75m 23'1" x 22'1"



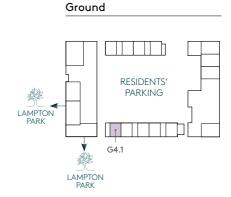


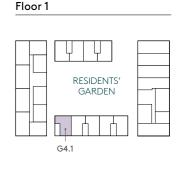
G4.1-2 bedroom duplex

Kitchen/Dining 5.70m x 2.55m 18'8" x 8'4" Living Room 3.25m x 4.45m 10'7" x 14'7" Principal Bedroom 3.95m x 2.75m 12'11" x 9'0" Bedroom 2 4.90m x 2.75m 16'0" x 9'0" Podium Garden

6.70m x 7.75m

21'11" x 25'5"





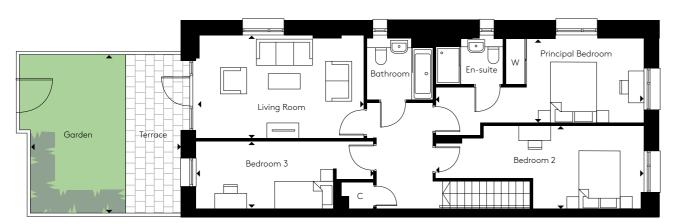
*Handed [†] Gardens differ slightly

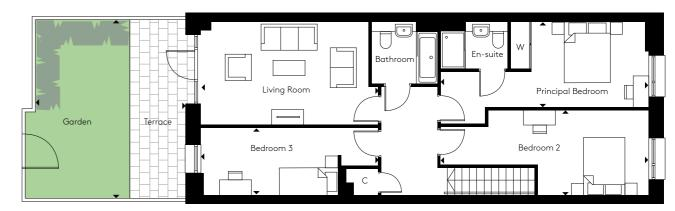
GREEN SQUARE DUPLEX TYPE 3

N T

GREEN SQUAREDUPLEX TYPE 4

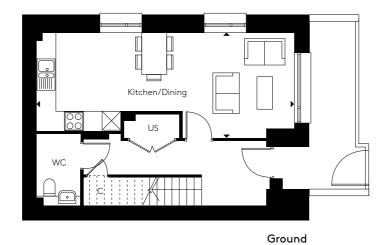
N

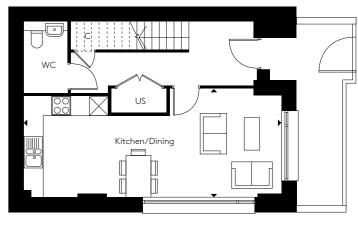




Floor 1

Floor 1

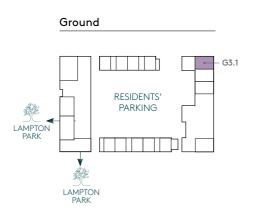


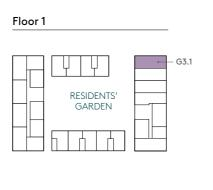


Ground

G3.1-3 bedroom duplex

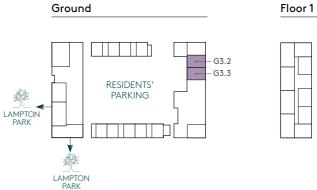
Co.i obcaroc	ill duplex
Kitchen/Dining 3.05m x 8.30m	10′0″ x 27′2″
Living Room 3.35m x 5.35m	10′11″ x 17′6″
Principal Bedroom 2.75m x 6.80m	9′0″ x 22′3″
Bedroom 2 2.65m x 6.80m	8′8″ x 22′3″
Bedroom 3 2.20m x 5.75m	7′2″ x 18′10″
Podium Garden 5.15m x 4.95m	17′8″ x 4′9″

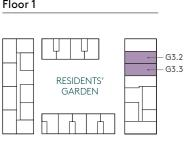




G3.2*, G3.3 – 3 bedroom duplex

Kitchen/Dining 3.50m x 8.20m	11′5″ x 26′10″
Living Room 5.75m x 3.30m	18′10″ x 10′9″
Principal Bedroom 2.75m x 6.80m	9′0″ x 22′3″
Bedroom 2 2.75m x 6.80m	9′0″ x 22′3″
Bedroom 3 5.75m x 2.20m	18′10″ x 7′2″
Podium Garden 5.85m x 4.95m	19'2" x 16'2"



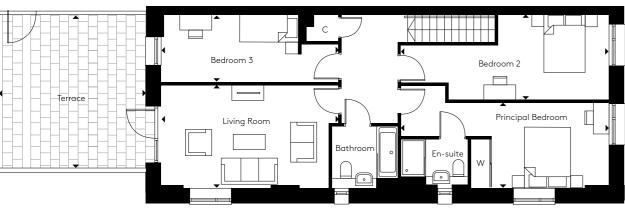


GREEN SQUAREDUPLEX TYPE 5

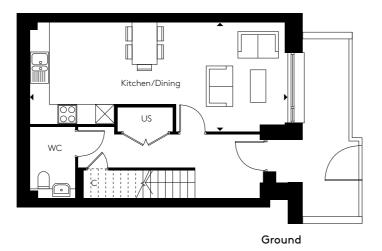


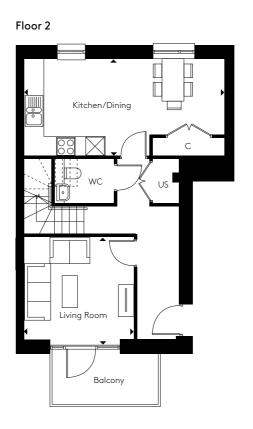
GREEN SQUARE DUPLEX TYPE 6

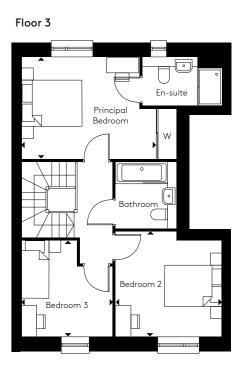




Floor 1

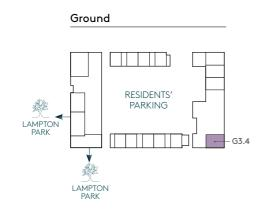


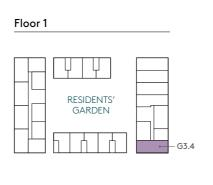




G3.4-3 bedroom duplex

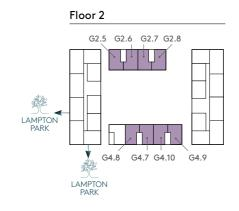
Kitchen/Dining
3.60m x 8.30m
11'9" x 27'2"
Living Room
3.25m x 5.75m
10'7" x 18'10"
Principal Bedroom
2.75m x 6.80m
9'0" x 22'3"
Bedroom 2
2.75m x 6.85m
9'0" x 22'5"
Bedroom 3
2.20m x 5.75m
7'2" x 18'10"
Podium Garden
5.40m x 4.80m
16'4" x 15'8"

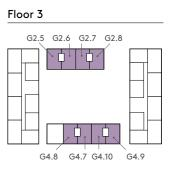




G2.5, G2.6*, G2.7, G2.8*, G4.7*, G4.8, G4.9*, G4.10 – 3 bedroom duplex

Kitchen/Dining
3.15m x 6.60m
10'3" x 21'7"
Living Room
3.35m x 3.55m
10'11" x 11'7"
Principal Bedroom
3.30m x 5.00m
10'9" x 16'4"
Bedroom 2
3.45m x 3.40m
11'3" x 11'1"
Bedroom 3
3.15m x 2.95m
10'3" x 9'8"

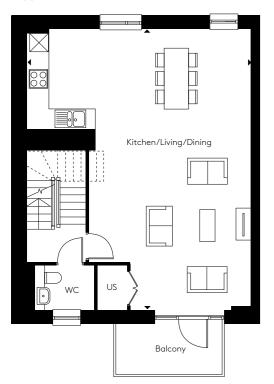


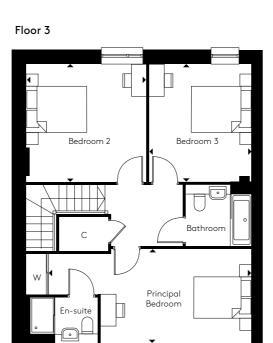


*Handed 53

GREEN SQUAREDUPLEX TYPE 7

Floor 2





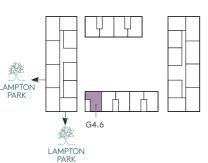
G4.6 – 3 bedroom duplex

Kitchen/Living/Dining 9.00m x 7.20m 29'6" x 23'7" Principal Bedroom 3.05m x 7.30m

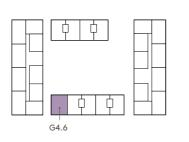
3.85m x 3.80m 3.85m x 3.35m

Bedroom 2

12′5″ x 12′5″ Bedroom 3 12'7" x 10'11" Floor 2



Floor 3









LAMPTON PARKSIDE IS A VISIONARY COLLABORATION
BETWEEN HILL AND NOTTING HILL GENESIS, BRINGING TOGETHER
FIVE STAR HOUSEBUILDING WITH A COMMITMENT TO MAINTAINING
A DIVERSE AND THRIVING COMMUNITY.



Hill is an award-winning housebuilder and one of the leading developers in London and the south east of England, delivering both private for sale and affordable homes.

This family-owned and operated company has grown to establish itself as the UK's third largest privately owned housebuilder, with an impressive and diverse portfolio ranging from landmark mixed use regeneration schemes and inner-city apartments to homes set in idyllic countryside.

Hill prides itself on putting its customers first and was awarded a 5 star status from the Home Builders Federation's annual Customer Satisfaction Survey in 2018, 2019, 2020 and 2021. Hill has also won over 450 industry awards in the past 20 years, for developments such as Knights Park, Mosaics and Ironworks.

In 2019, Hill Group designed and is donating 200 fully equipped modular homes to homelessness charities as part of a £12 million pledge through its Foundation 200 initiative.



At Notting Hill Genesis, we build and maintain quality affordable homes, creating diverse and thriving communities.

Notting Hill Genesis are one of the largest housing associations in London and the south-east, owning and managing more than 66,000 homes. We provide homes across a range of tenures, are a leading provider of Shared Ownership, and are committed to realising our vision, which is to provide homes that build a better place for all.

Our focus is our customers. We put their needs at the heart of our structures, processes and systems and they drive our decisions each and every day. We want them to be proud of the place they call home and from where they can begin to build lives, communities and futures.







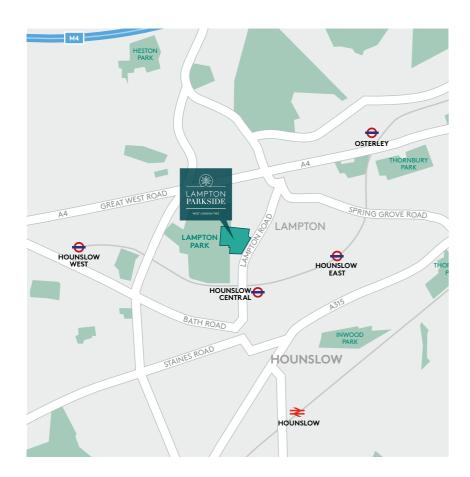








HOW TO FIND US





WEST LONDON TW3

Lampton Parkside Sales Suite Lampton Road TW3 4FD

020 3959 0900 lamptonparkside.co.uk

This brochure, and the description and measurements herein, do not form any part of a contract. Whilst every effort has been made to ensure accuracy, this cannot always be guaranteed. Site layouts, and specifications are taken from drawings which were correct at the time of print. The information and imagery contained in this brochure is for guidance purposes only and does not constitute a contract, part of contract or warranty. Images of the Lampton Parkside properties are computer generated and the landscaping may have been enhanced. Details correct at time of going to print.

lamptonparkside.co.uk

A UNIQUE COLLABORATION BETWEEN



